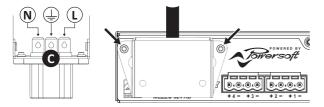
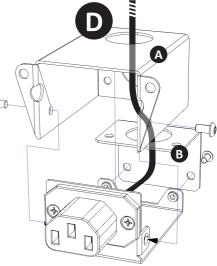
Mezzo Plenum Mount AC Adapter

 Thread a 16 AWG cable through the openings on enclosure and the hole cover bracket a
Connect the wire to the terminals according to diagram a, use 6.3 mm F Faston connectors.
Assemble the AC adapter according to diagram a
Plug the AC adapter and secure onto the amplifier's chassis with the provided screws



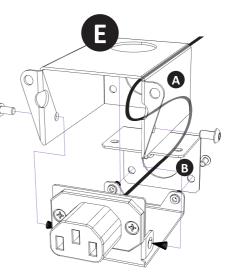


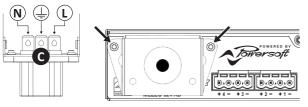
CONNECTION TO THE MAINS SHALL BE DONE ONLY BY A ELECTROTECHNICAL SKILLED PERSON ACCORDING THE NATIONAL REQUIREMENTS OF THE COUNTRIES WHERE THE UNIT IS SOLD.



Mezzo Plenum Mount AC Adapter

 Thread a 16 AWG cable through the openings on enclosure and the hole cover bracket
Connect the wire to the terminals according to diagram and the AC adapter according to diagram
Assemble the AC adapter according to diagram
Plug the AC adapter and secure onto the amplifier's chassis with the provided screws





CONNECTION TO THE MAINS SHALL BE DONE ONLY BY A ELECTROTECHNICAL SKILLED PERSON ACCORDING THE NATIONAL REQUIREMENTS OF THE COUNTRIES WHERE THE UNIT IS SOLD.